



OKLAHOMA HORSE RACING COMMISSION AUDIT REPORT OF GAMING OPERATIONS WILL ROGERS DOWNS AND REMINGTON PARK

Contract Audit

September 2019

Cindy Byrd, CPA
State Auditor & Inspector

OKLAHOMA HORSE RACING COMMISSION AUDIT REPORT OF GAMING OPERATIONS WILL ROGERS DOWNS AND REMINGTON PARK SEPTEMBER 2019



Cindy Byrd, CPA | State Auditor & Inspector

2300 N. Lincoln Blvd., Room 123, Oklahoma City, OK 73105 | 405.521.3495 | www.sai.ok.gov

October 14, 2019

TO THE MEMBERS OF THE OKLAHOMA HORSE RACING COMMISSION

Transmitted herewith is the Audit Report of Gaming Operations for Will Rogers Downs and Remington Park for the month of September 2019. The report is the result of our monitoring and data accumulation in accordance with the State Auditor and Inspector's contract with the Oklahoma Horse Racing Commission (OHRC) and Title 3A of the Oklahoma Statutes for Gaming.

The goal of the State Auditor and Inspector is to promote accountability and fiscal integrity in state and local government. Maintaining our independence as we provide this service to the taxpayers of Oklahoma is of utmost importance.

We wish to take this opportunity to express our appreciation for the assistance and cooperation extended to our Office during our engagement.

Sincerely,

CINDY BYRD, CPA

OKLAHOMA STATE AUDITOR & INSPECTOR



TABLE OF CONTENTS

| | PAGE |
|--|------|
| STATE AUDITOR AND INSPECTOR LETTER | 4 |
| TOTAL GAMING REVENUE | 5 |
| COMPARISON OF PRIOR MONTH AND PRIOR YEAR | 6 |
| YEAR TO DATE GAMING TOTALS | 7 |
| WILL ROGERS DOWNS REVENUE | 8 |
| REMINGTON PARK REVENUE | 9 |
| PRIOR TWELVE MONTH GRAPH | 10 |



Cindy Byrd, CPA | State Auditor & Inspector

2300 N. Lincoln Blvd., Room 123, Oklahoma City, OK 73105 | 405.521.3495 | www.sai.ok.gov

TO THE MEMBERS OF THE OKLAHOMA HORSE RACING COMMISSION

We performed an audit in accordance with the OHRC Gaming Contract and Title 3A of the Oklahoma Statutes for Gaming. The information presented in this report is derived from gaming data obtained from the gaming vendors and licensees located at Will Rogers Downs and Remington Park for the month of September 2019.

Because our procedures do not constitute an audit conducted in accordance with generally accepted auditing standards, we do not express such an opinion on the information. This report relates only to this information and does not extend to any financial statements of the racetracks or racinos.

In planning and performing these procedures, we considered the internal control structure of the gaming departments; however, our procedures were substantially less in scope than the procedures we would have applied if we had been engaged to express an opinion on the internal controls. Accordingly, we do not express an opinion on their internal control structure.

Sincerely,

CINDY BYRD, CPA

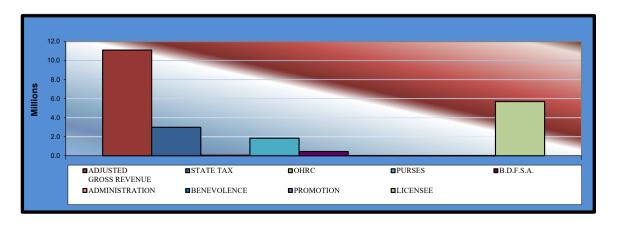
OKLAHOMA STATE AUDITOR & INSPECTOR

October 14, 2019



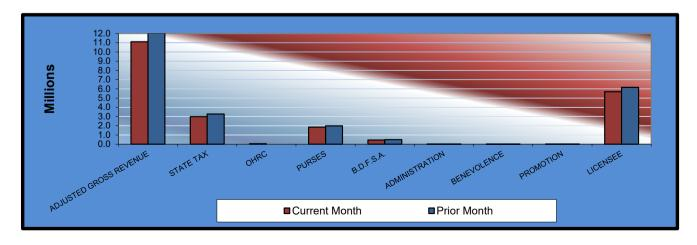
Gaming at Oklahoma Horse Racing Tracks Will Rogers Downs and Remington Park Total Gaming Revenue September 2019

| Consinus Doug This Month | <u>TOTAL</u> 60 | WILL ROGERS DOWNS | REMINGTON PARK |
|----------------------------------|------------------------|-------------------------|----------------------|
| Gaming Days This Month | 00 | 30 | 30 |
| Adjusted Gross Revenue | \$11,104,287.28 | \$1,683,300.51 | \$9,420,986.77 |
| State Tax | | | |
| General Revenue Fund | 359,355.13 | 20,199.61 | 339,155.52 |
| Education Reform | 2,635,270.95 | 148,130.44 | 2,487,140.51 |
| Oklahoma Horse Racing Commission | 55,521.43 | 8,416.50 | 47,104.93 |
| Purse Fund | | | |
| <u>Purses</u> | | | |
| Thoroughbred | 966,749.71 | 217,840.13 | 748,909.58 |
| Quarterhorse | 789,725.95 | 199,436.35 | 590,289.60 |
| Paint & Appaloosa | 94,259.59 | 22,159.60 | 72,099.99 |
| Breeding Development Fund | | | |
| Special Account | | | |
| Thoroughbred | 184,445.88 | 26,291.06 | 158,154.82 |
| Quarterhorse | 246,350.03 | 20,281.68 | 226,068.35 |
| Paint & Appaloosa | 20,859.98 | 2,253.53 | 18,606.45 |
| <u>Administration</u> | 44.007.40 | 0.500.04 | |
| Thoroughbred | 11,807.13 | 2,503.91 | 9,303.22 |
| Quarterhorse | 10,626.42 | 2,253.52 | 8,372.90 |
| Paint & Appaloosa | 1,180.71 | 250.39 | 930.32 |
| Benevolence | F 000 FC | 4.054.05 | 4.054.04 |
| Thoroughbred | 5,903.56 | 1,251.95 | 4,651.61 |
| Quarterhorse | 5,313.21 | 1,126.76 | 4,186.45 |
| Paint & Appaloosa | 590.37 | 125.21 | 465.16 |
| Promotions The resolution of | 11 007 12 | 2 502 04 | 0 202 22 |
| Thoroughbred | 11,807.13 10,626.42 | 2,503.91 2,253.52 | 9,303.22 8,372.90 |
| Quarterhorse | 10,626.42 | 2,253.52 250.39 | 930.32 |
| Paint & Appaloosa | 1,100.71 | 250.59 | 830.32 |
| Licensee | \$5,692,712.97 | \$1,005,772.05 | \$4,686,940.92 |



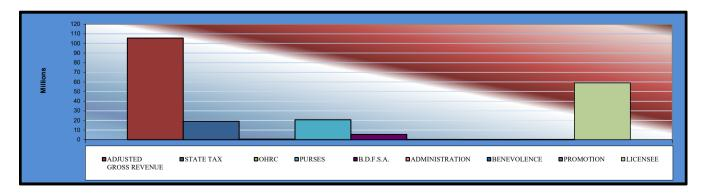
Gaming at Oklahoma Horse Racing Tracks Will Rogers Downs and Remington Park Comparison of Prior Month and Prior Year September 2019

| | <u>TOTAL</u> | PRIOR MONTH | % <u>CHANGE</u> | September 2018 | % CHANGE |
|---------------------------|-----------------|-----------------|--------------------|-------------------|-------------|
| Gaming Days | 60 | 62 | -3.23% | 60 | 0.00% |
| | | | | | |
| Adjusted Gross Revenue | \$11,104,287.28 | \$12,037,051.93 | -7.75% | \$11,284,577.83 | -1.60% |
| State Tax | | | | | |
| General Revenue Fund | 359,355.13 | 392,719.15 | -8.50% | 366,221.58 | -1.87% |
| Education Reform | 2,635,270.95 | 2,879,940.36 | -8.50% | 2,685,624.87 | -1.87% |
| | | | | | |
| Oklahoma Horse Racing | | | | | |
| Commission | 55,521.43 | 60,185.26 | -7.75% | 56,422.89 | -1.60% |
| Purse Fund | | | | | |
| Purses | | | | | |
| Thoroughbred | 966,749.71 | 1,041,346.93 | -7.16% | 951,809.43 | 1.57% |
| Quarterhorse | 789,725.95 | 848,671.37 | -6.95% | 800,147.91 | -1.30% |
| Paint & Appaloosa | 94,259.59 | 101,447.64 | -7.09% | 95,553.04 | -1.35% |
| Breeding Development Fund | | | | | |
| Special Account | | | | | |
| Thoroughbred | 184,445.88 | 200,094.15 | -7.82% | 215,981.00 | -14.60% |
| Quarterhorse | 246,350.03 | 268,625.58 | -8.29% | 250,863.49 | -1.80% |
| Paint & Appaloosa | 20,859.98 | 22,696.46 | -8.09% | 21,226.01 | -1.72% |
| <u>Administration</u> | | | | | |
| Thoroughbred | 11,807.13 | 12,732.73 | -7.27% | 11,977.34 | -1.42% |
| Quarterhorse | 10,626.42 | 11,459.46 | -7.27% | 10,779.61 | -1.42% |
| Paint & Appaloosa | 1,180.71 | 1,273.28 | -7.27% | 1,197.73 | -1.42% |
| <u>Benevolence</u> | | | | | |
| Thoroughbred | 5,903.56 | 6,366.36 | -7.27% | 5,988.67 | -1.42% |
| Quarterhorse | 5,313.21 | 5,729.73 | -7.27% | 5,389.80 | -1.42% |
| Paint & Appaloosa | 590.37 | 636.63 | -7.27% | 598.86 | -1.42% |
| <u>Promotions</u> | | | | | |
| Thoroughbred | 11,807.13 | 12,732.73 | -7.27% | 11,977.34 | -1.42% |
| Quarterhorse | 10,626.42 | 11,459.46 | -7.27% | 10,779.61 | -1.42% |
| Paint & Appaloosa | 1,180.71 | 1,273.28 | -7.27% | 1,197.73 | -1.42% |
| Licensee | \$5,692,712.97 | \$6,157,661.37 | -7.55% | \$5,780,840.92 | -1.52% |



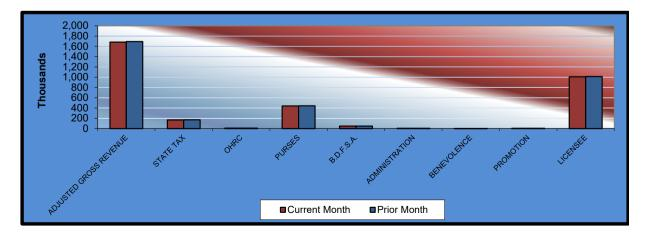
Gaming at Oklahoma Horse Racing Tracks Will Rogers Downs and Remington Park Year to Date Gaming Totals Comparison September 2019

| Gaming Days This Year | WILL ROGERS DOWNS 273 | REMINGTON PARK 273 | 2019 <u>TOTAL</u> 546 | 2018 <u>TOTAL</u> 546 | % <u>CHANGE</u> 0.00% |
|----------------------------------|--------------------------------|--------------------|---|---|-----------------------------|
| Adjusted Gross Revenue | \$15,235,469.91 | \$90,289,577.17 | \$105,525,047.08 | \$104,877,031.07 | 0.62% |
| State Tax | | | | | |
| General Revenue Fund | 182,825.68 | 2,110,424.79 | 2,293,250.47 | 2,262,679.66 | 1.35% |
| Education Reform | 1,340,721.36 | 15,476,448.35 | 16,817,169.71 | 16,592,984.15 | 1.35% |
| Oklahoma Horse Racing Commission | 76,177.35 | 451,447.86 | 527,625.21 | 524,385.17 | 0.62% |
| Purse Fund | | | | | |
| <u>Purses</u> | | | | | |
| Thoroughbred | 1,754,160.15 | 9,051,410.66 | 10,805,570.81 | 10,567,998.15 | 2.25% |
| Quarterhorse | 1,605,964.05 | 7,243,512.78 | 8,849,476.83 | 8,825,718.91 | 0.27% |
| Paint & Appaloosa | 178,440.43 | 884,747.41 | 1,063,187.84 | 1,107,008.46 | -3.96% |
| Breeding Development Fund | | | | | |
| Special Account | | | | | |
| Thoroughbred | 211,708.99 | 2,079,282.71 | 2,290,991.70 | 2,480,883.18 | -7.65% |
| Quarterhorse | 163,318.37 | 2,774,111.26 | 2,937,429.63 | 2,918,274.51 | 0.66% |
| Paint & Appaloosa | 18,146.41 | 228,321.93 | 246,468.34 | 197,879.77 | 24.55% |
| Administration | | | | | |
| Thoroughbred | 20,162.79 | 114,160.95 | 134,323.74 | 133,834.70 | 0.37% |
| Quarterhorse | 18,146.49 | 102,744.86 | 120,891.35 | 120,451.21 | 0.37% |
| Paint & Appaloosa | 2,016.29 | 11,416.10 | 13,432.39 | 13,383.47 | 0.37% |
| Benevolence | | | | | |
| Thoroughbred | 10,081.33 | 57,080.48 | 67,161.81 | 66,917.33 | 0.37% |
| Quarterhorse | 9,073.24 | 51,372.43 | 60,445.67 | 60,225.62 | 0.37% |
| Paint & Appaloosa | 1,008.15 | 5,708.05 | 6,716.20 | 6,691.72 | 0.37% |
| <u>Promotions</u> | 00 400 70 | 444 400 05 | 404 000 74 | 400 004 00 | 0.070/ |
| Thoroughbred | 20,162.79 | 114,160.95 | 134,323.74 | 133,834.69 | 0.37% |
| Quarterhorse | 18,146.49 | 102,744.86 | 120,891.35 | 120,451.21 | 0.37% |
| Paint & Appaloosa | 2,016.29 | 11,416.10 | 13,432.39 | 13,383.47 | 0.37% |
| Licensee | \$9,603,193.26 | \$49,419,064.64 | \$59,022,257.90 | \$58,730,045.69 | 0.50% |



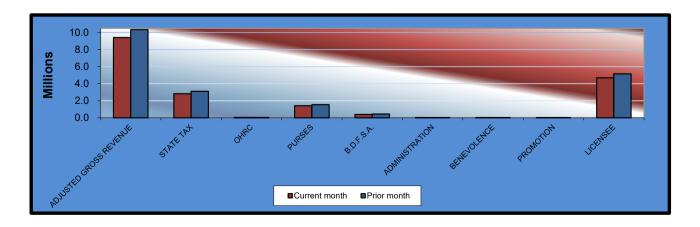
Gaming at Oklahoma Horse Racing Tracks Will Rogers Downs and Remington Park Will Rogers Downs Revenue September 2019

| Will Rogers Downs | CURRENT MONTH | PRIOR MONTH | % CHANGE | September 2018 | % CHANGE |
|---------------------------|------------------|----------------|-------------|-------------------|-------------|
| Gaming Days | 30 | 31 | -3.23% | 30 | 0.00% |
| Adjusted Gross Revenue | \$1,683,300.51 | \$1,692,280.37 | -0.53% | \$1,667,634.48 | 0.94% |
| State Tax | | | | | |
| General Revenue Fund | 20,199.61 | 20,307.37 | -0.53% | 20,011.62 | 0.94% |
| Education Reform | 148,130.44 | 148,920.67 | -0.53% | 146,751.83 | 0.94% |
| Oklahoma Horse Racing | | | | | |
| Commission | 8,416.50 | 8,461.40 | -0.53% | 8,338.17 | 0.94% |
| Purse Fund | | | | | |
| <u>Purses</u> | | | | | |
| Thoroughbred | 217,840.13 | 219,002.24 | -0.53% | 215,812.73 | 0.94% |
| Quarterhorse | 199,436.35 | 200,500.32 | -0.53% | 197,580.29 | 0.94% |
| Paint & Appaloosa | 22,159.60 | 22,277.81 | -0.53% | 21,953.37 | 0.94% |
| Breeding Development Fund | | | | | |
| Special Account | | | | | |
| Thoroughbred | 26,291.06 | 26,431.30 | -0.53% | 26,046.37 | 0.94% |
| Quarterhorse | 20,281.68 | 20,389.86 | -0.53% | 20,092.91 | 0.94% |
| Paint & Appaloosa | 2,253.53 | 2,265.54 | -0.53% | 2,232.55 | 0.94% |
| <u>Administration</u> | | | | | |
| Thoroughbred | 2,503.91 | 2,517.27 | -0.53% | 2,480.61 | 0.94% |
| Quarterhorse | 2,253.52 | 2,265.54 | -0.53% | 2,232.55 | 0.94% |
| Paint & Appaloosa | 250.39 | 251.73 | -0.53% | 248.06 | 0.94% |
| Benevolence | | | | | |
| Thoroughbred | 1,251.95 | 1,258.63 | -0.53% | 1,240.30 | 0.94% |
| Quarterhorse | 1,126.76 | 1,132.77 | -0.53% | 1,116.27 | 0.94% |
| Paint & Appaloosa | 125.21 | 125.86 | -0.52% | 124.03 | 0.95% |
| Promotions | | | | | |
| Thoroughbred | 2,503.91 | 2,517.27 | -0.53% | 2,480.61 | 0.94% |
| Quarterhorse | 2,253.52 | 2,265.54 | -0.53% | 2,232.55 | 0.94% |
| Paint & Appaloosa | 250.39 | 251.73 | -0.53% | 248.06 | 0.94% |
| Licensee | \$1,005,772.05 | \$1,011,137.52 | -0.53% | \$996,411.60 | 0.94% |



Gaming at Oklahoma Horse Racing Tracks Will Rogers Downs and Remington Park Remington Park Revenue September 2019

| Remington Park | CURRENT MONTH | PRIOR MONTH | % <u>CHANGE</u> | September 2018 | % CHANGE |
|--|----------------------------|----------------------------|--------------------|----------------------------|------------------|
| Gaming Days | 30 | 31 | -3.23% | 30 | 0.00% |
| Adjusted Gross Revenue | \$9,420,986.77 | \$10,344,771.56 | -8.93% | \$9,616,943.35 | -2.04% |
| State Tax | 000 455 50 | 070 444 70 | 0.000/ | 0.40.000.00 | 0.040/ |
| General Revenue Fund Education Reform | 339,155.52 2,487,140.51 | 372,411.78 2,731,019.69 | -8.93% -8.93% | 346,209.96 2,538,873.04 | -2.04% -2.04% |
| Oklahoma Horse Racing | | | | | |
| Commission | 47,104.93 | 51,723.86 | -8.93% | 48,084.72 | -2.04% |
| Purse Fund | | | | | |
| <u>Purses</u> | | | | | |
| Thoroughbred | 748,909.58 | 822,344.69 | -8.93% | 735,996.70 | 1.75% |
| Quarterhorse | 590,289.60 | 648,171.05 | -8.93% | 602,567.62 | -2.04% |
| Paint & Appaloosa | 72,099.99 | 79,169.83 | -8.93% | 73,599.67 | -2.04% |
| Breeding Development Fund | | | | | |
| Special Account | | | | | |
| Thoroughbred | 158,154.82 | 173,662.85 | -8.93% | 189,934.63 | -16.73% |
| Quarterhorse | 226,068.35 | 248,235.72 | -8.93% | 230,770.58 | -2.04% |
| Paint & Appaloosa | 18,606.45 | 20,430.92 | -8.93% | 18,993.46 | -2.04% |
| <u>Administration</u> | | | | | |
| Thoroughbred | 9,303.22 | 10,215.46 | -8.93% | 9,496.73 | -2.04% |
| Quarterhorse | 8,372.90 | 9,193.92 | -8.93% | 8,547.06 | -2.04% |
| Paint & Appaloosa | 930.32 | 1,021.55 | -8.93% | 949.67 | -2.04% |
| Benevolence | | | | | |
| Thoroughbred | 4,651.61 | 5,107.73 | -8.93% | 4,748.37 | -2.04% |
| Quarterhorse | 4,186.45 | 4,596.96 | -8.93% | 4,273.53 | -2.04% |
| Paint & Appaloosa | 465.16 | 510.77 | -8.93% | 474.83 | -2.04% |
| <u>Promotions</u> | | | | | |
| Thoroughbred | 9,303.22 | 10,215.46 | -8.93% | 9,496.73 | -2.04% |
| Quarterhorse | 8,372.90 | 9,193.92 | -8.93% | 8,547.06 | -2.04% |
| Paint & Appaloosa | 930.32 | 1,021.55 | -8.93% | 949.67 | -2.04% |
| Licensee | \$4,686,940.92 | \$5,146,523.85 | -8.93% | \$4,784,429.32 | -2.04% |



Gaming at Oklahoma Horse Racing Tracks Will Rogers Downs and Remington Park Prior Twelve Month Graph September 2019

